# Installation and Instruction Manual





### Bluetooth Receiver Node - DALI Version

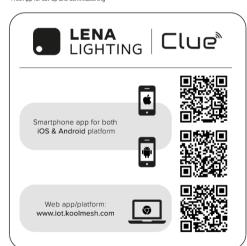
## WSE0011 | 624667 (HBTD8200D/F)

## 1. Technical Specifications

Product type	Structooth DALI Digitial Receiver Node (Flush mount)	
Mains voltage	220~240VAC 50/60Hz	
Rated load	Max.100mA, 50 devices	
Stand-by power	<0.5W	
Operation frequency	2.4 GHz - 2.483 GHz	
Transmission power	4 dBm	
Range (Typical)	10 ~ 30m	
Protocol	Bluetooth 5.0 SIG Mesh	
Operation temperature	Ta: -20°C ~ +45°C	
Case temperature (Max.)	Tc: +75°C	
Storage temperature	-20°C ~ +60°C	
Max. relative humidity	20 ~ 90%	
IP rating	IP20	
Impulse withstand voltage	2.5KV	
Duty type	S1	
Insulation material	PTI material group Illa	
Glow wire	level 3, 850°C	
Protection	Built-in protection provide	
Insulation	Class II	
EMC standard (EMC)	EN55015, EN61547, EN61000-3-2, EN61000-3-3	
Safety standard (LVD)	IEC 61058-1, EN 61058-1, IEC 61058-1-2 EN 61058-1-2, AS/NZS 61058.1	
Radio Equipment (RED)	EN300 328, EN301489-1, EN301489-17, EN62479	

### 2. Download the App

Free App for set-up and commissioning



## 3. Dimming Interface Operation Notes

#### Switch-Dim

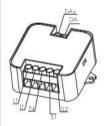
The provided Switch-Dim interface allows for a simple dimming method using commercially available non-latching (momentary) wall switches. Detailed Push switch configurations can be set on Koolmesh app.

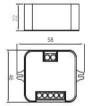
Switch Function	Action	Descriptions
	Short press (<1 second) * Short press has to be longer than 0.1s, or it will be invalid.	- Turn on/off - Recall a scene - Turn on only - Exit manual mode - Turn off only - Do nothing
Push switch	Double push	- Turn on only - Exit manual mode - Turn off only - Do nothing - Recall a scene
	Long press (≥1 second)	- Dimming - Colour tuning - Do nothing
Simulate sensor	/	Upgrade a normal on/off motion sensor to a Bluetooth controlled motion sensor

#### 4. Installation

## ⚠ Warnings:

- Installation must be carried out by a qualified engineer in accordance with local regulations.
- Disconnect power supply before installing.
- 3. Ensure environmental conditions are suitable for electronic equipment.





#### Wire Preparation



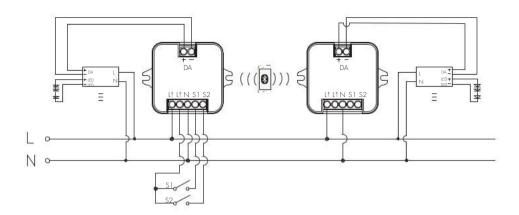


Rising clamp terminal.

- 1. 200 metres (total) max. for  $1 \, \text{mm}^2$  CSA ( $Ta = 50 \, \text{C}$ )
- 2. 300 metres (total) max. for 1.5mm<sup>2</sup> CSA (Ta = 50°C)







## 5. Additional Information / Documents

- 1.To learn more about detailed product features/functions, please refer to www.hytronik.com/download ->knowledge ->Introduction of App Scenes and Product Functions
- 2. Regarding precautions for Bluetooth product installation and operation, please kindly refer to www.hytronik.com/download ->knowledge ->Bluetooth Products Precautions for Product Installation and Operation
- 3. Data sheet is subject to change without notice. Please always refer to the most recent release on www.hytronik.com/products/bluetooth technology ->Bluetooth Sensor ->Receiver Nodes
- 4. Regarding Hytronik standard guarantee policy, please refer to www.hytronik.com/download ->knowledge ->Hytronik Standard Guarantee Policy