

Office lighting



100%

Made in Poland

Lena Lighting S.A. is a leading Polish manufacturer of high quality lighting fixtures. Since 2005 listed on the main market of the Warsaw Stock Exchange in Warsaw, Poland. We design, develop and manufacture professional lighting solutions.

Our products are present on both the domestic and foreign markets. We are a leading Polish exporter in lighting industry, present at ca. 70 markets worldwide. Since 34 years, we respond to the needs of our demanding customers at home and abroad with unflagging passion and commitment.

We provide technologically advanced solutions in the field of Architectural, Office & Industrial Lighting. Our Workplace Lighting systems are especially appreciated in Western Europe and Scandinavia, where they are considered professional and highquality products.

/ _ ___

Years of expierence



We constantly expand and modernize our production lines.

Środa Wielkopolska, Poland

Office lighting



01 / 03

The best solution for your office

The minimalist and unique design has been combined with an innovative approach in the field of energy saving and solutions that increase the comfort of working and staying in artificial light. Baris 40 LED & Baris 52 LED luminaires, has been designed in accordance with the Human Centric Lighting concept, which – when it comes to lighting design – puts people and their needs first.

The opal diffuser ensures an even distribution of light, which has a significant impact on the sense of comfort and well-being. This innovative luminaires combines the most important aspects of a modern approach to lighting design – maximum energy efficiency, functionality, possibility to create individual lighting installations with user comfort.





	Ba
	diffe
01	Baris Square 40/52 LED Luminaire with a classic square shape
02	Baris 40 LED Surface & suspended office luminaire
03	Baris 40 LED UGR Surface & suspended lum with UGR<19
04	Baris 40/52 LED Bracke Bracket for wall mounting
	T
	• Ver X,T,
	• Ver line
	of t

- Ve
- Ve
 au

aris LED family



erent variants

D	05	Baris 52 LED Suspended and surface mounted luminaire to create light lines
	06	Baris 52 LED X, T, L, V Connectors for creating a variety of light lines
ninaire	07	Baris 52 Led P GK Recessed mounted luminaire in plasterboard ceilings
et g	08	Baris 52 LED SM Recessed mounted version

for modular ceilings

The most important differences between 52 & 40 versions:

- ersion 52 is a modular system with
- T,L,V connectors are available
- ersion 52 enables the creation of light
- es up to 25 meters without connections the lampshade
- Version 52 has IP44 ingress protecion class
- Version 52 enables connection the luminaire
 - with an ioT components
- Version 40 is available as a single,
 - autonomous luminaire and is not available
 - in a recessed version

Impressive length of the profile without joints and the possibility to replace LED modules.

Baris 52 LED



More option with IoT

The luminaire's profile is compatible with intelligent IoT modules, which also allows to optimise the provided level and amount of light.



of a uniform design

Baris 52 LED is an intelligent, energy-saving luminaire allowing for original lighting arrangements in offices and representative rooms.

Equipped with an ergonomic assembly system, it allows you to create as many as 6 meters of light lines without the need to join the profile and the diffuser, and to compose virtually unlimited strings as well as simple shapes and figures.

The luminaire's great advantage is its energy efficiency. It features the highest-class LED modules and intelligent solutions limiting electricity consumption.



Convenient installation

Convenient plastic clips connecting the lighting system with the luminaire's aluminum profile.



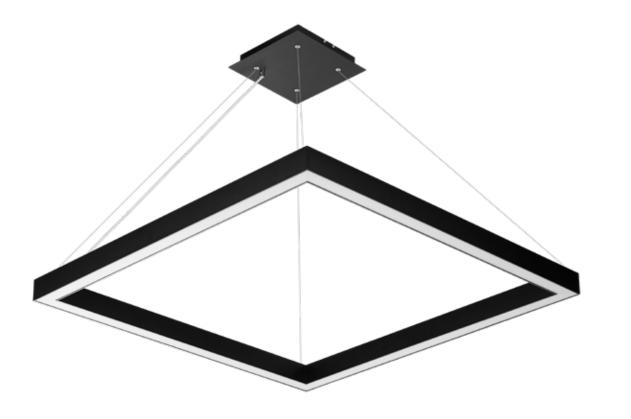
Easy replacement

The luminaire's modularity allow the replacement of electronic components such as the LED strip, power supply and the diffuser.



Dedicated flexible diffuser

A dedicated flexible edge of the diffuser allows for IP44 tightness and up to 25 meters of uniformity of the diffuser.



Baris Square 40 LED

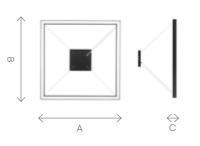
max.	IP20
110 lm/W	IP20

Light source:	LED module
Nominal power range [W]:	32 - 116
Luminous flux range [lm]:	3200 - 11700
Colour temperature [K]:	3000, 4000
Mounting version:	suspended

Material of the body:	aluminium
Colour of the body:	white, black, grey
Diffuser material:	PC
Diffuser type:	OPAL, PRM
Dimensions A/B/C [mm]:	1162/1162/52, 882/882/52, 602/602/52

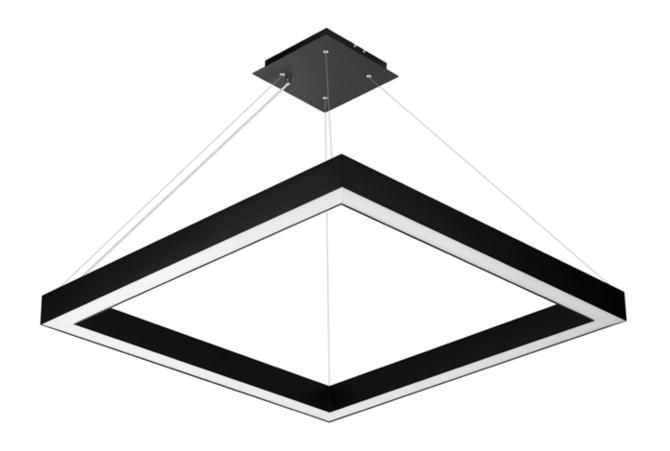
Features:

- Solid body
- Modern design
- High luminous efficacy
- Compact design
- Vast selection of version, colour and length





Application of Baris Square 40 LED.



Baris Square 52 LED

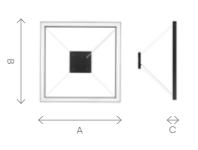
max. 114 lm/W	IP40	I
------------------	------	---

Light source:	LED module
Nominal power range [W]:	32 - 145
Luminous flux range [lm]:	3100 - 15100
Colour temperature [K]:	3000, 4000
Mounting version:	suspended

Material of the body:	aluminium
Colour of the body:	white, black, grey
Diffuser material:	PC
Diffuser type:	OPAL, PRM
Dimensions A/B/C [mm]:	1173/1173/69, 1453/1453/69, 893/893/69, 613/613/69

Features:

- Solid body
- Modern design
- High luminous efficacy
- Compact design
- IP40 versions
- Vast selection of version, colour and length





Application of Baris Square 52 LED.



Baris 40 LED

max. 131 lm/W	IP44/IP20	
131 lm/W	IP44/IP20	I

Light source:	LED module
Nominal power range [W]:	16 - 50
Luminous flux range [lm]:	1300 - 5900
Colour temperature [K]:	3000, 4000
Mounting version:	surface, suspended

Material of the body:	aluminium
Colour of the body:	grey, white, black
Diffuser material:	PC
Diffuser type:	OPAL, PRM
Dimensions A/B/C [mm]:	1140/53/40, 1421/53/40, 579/53/40

Features:

- Solid body
- Narrow mounting profile
- High luminous efficacy
- Compact design
- IP44 versions
- Vast selection of version, colour and length





Application of Baris 40 LED suspended version in office conference room.



Material of the body:

Colour of the body:

Diffuser material:

Dimensions A/B/C [mm]:

Diffuser type:

Baris 40 LED UGR

Light source:	LED module
Nominal power range [W]:	19 - 44
Luminous flux range [lm]:	2200 - 5100
Colour temperature [K]:	3000, 4000

Mounting version:	suspended, surface

Features:

- No glare effect
- Narrow mounting profile
- High luminous efficacy
- Compact design
- IP44 versions
- Vast selection of version, colour and length

$\circ \! \uparrow$		
₩		
Ŷ	<	\rightarrow

max. 126 lm/W

aluminium


PC

PRM


grey, white, black

1140/53/40, 1421/53/40

IP44/IP20



Application of Baris 40 LED in office room.



Baris 40 LED Kinkiet

max. 85 lm/W	IP44	
-----------------	------	--

Light source:	LED module
Nominal power range [W]:	15, 16
Luminous flux range [lm]:	1100 - 1700
Colour temperature [K]:	3000, 4000
Mounting version:	surface - wall

Material of the body:	aluminium
Colour of the body:	grey, white, black
Diffuser material:	PC
Diffuser type:	OPAL, PRM
Dimensions A/B/C/D [mm]:	579/40/53/71, 860/40/53/71

Features:

- Compact design
- IP44 versions
- Elegant, minimalist design
- Prestigious
- Solid body





Application of Baris 40 bracket in hotel room.



Baris 52 LED

max. 129 lm/W IP44 |


Light source:	LED module
Nominal power range [W]:	14 - 84
Luminous flux range [lm]:	1800 - 9600
Colour temperature [K]:	3000, 4000
Mounting version:	suspended, surface

Material of the body:	aluminium
Colour of the body:	grey, white, black
Diffuser material:	PC
Diffuser type:	OPAL
Dimensions A/B/C [mm]:	1143-5623/52/69

Features:

- For creating lines up to 6 meters long without profile joints and up to 25 m with no need to join the diffuser
- Possible replacement of components
- Unprecedented vast selection of version, colour and length
- Version with UGR raster that meets the stringent UGR <19 $\,$
- X,T,L connectors





Application of Baris 52 LED suspended version in office conference room.



Baris 52 LED X/T/L/V


max.	1020	
126 lm/W	IP20	I

Light source:	LED module
Nominal power range [W]:	13, 17
Luminous flux range [lm]:	2100, 1600
Colour temperature [K]:	4000
Mounting version:	universal

Material of the body:	aluminium
Colour of the body:	grey, white, black
Diffuser material:	PC
Diffuser type:	OPAL
Dimensions:	see datasheet

Features:

- Aluminium body
- Equipped with integrated electronics and a diffuser
- Universal solution for surface mounted and suspended versions of Baris 52 LED
- Create extraordinary opportunities to configure the light line



Application of Baris 52 LED suspended version with line connectors in restaurant.



Baris 52 LED P GK

max.	IP44/IP20
107 lm/W	IF44/IF20

Light source:	LED module
Nominal power range [W]:	9 - 64
Luminous flux range [lm]:	700 - 6900
Colour temperature [K]:	4000
Mounting version:	recessed in plasterboard ceilings

Material of the body:	aluminium
Colour of the body:	grey, black, white
Diffuser material:	PC
Diffuser type:	OPAL, UGR, PRM
Dimensions A/B/C [mm]:	586/69/37, 1145/69/37, 1425/69/37, 2265/69/37

А

∞ () 🔳

o**↑** _____

Features:

- Exchangeability of components due to modularity
- Flexibility in selection of diffuser version, colour, length (in 14 cm steps)
- Versions with glare-reducing louvre UGR<19 available
- Profile height of only 37 mm
- Aluminium body





Application of Baris 52 LED in open space types.



Material of the body:

Colour of the body:

Baris 52 LED Single

Light source:	LED module
Nominal power range [W]:	9 - 66
Luminous flux range [lm]:	850 - 6800
Colour temperature [K]:	3000, 4000
Mounting version:	surface, suspended

Features:

- Compatibility with intelligent IoT modules
- Modularity and demountability of the lamp
- Ergonomic suspension system
- High ingress protection

Diffuser material:	PC
Diffuser type:	OPAL, PRM, UGR
Dimensions A/B/C [mm]:	583, 1143, 1423, 2263/52/69

aluminium

grey, white, black

max. 109 lm/W

IP44



Baris 52 LED DIR/IND Single

Light source:	LED module
Nominal power range [W]:	44 - 88
Luminous flux range [lm]:	4950 - 9900
Colour temperature [K]:	3000, 4000
Mounting version:	suspended

Features:


- Compatibility with intelligent IoT modules
- Version with indirect light available
- Modularity and demountability of the lamp
- Ergonomic suspension system
- High ingress protection

Office lighting



max. 115 lm/W IP44 **|**

Material of the body:	aluminium
Colour of the body:	grey, black, white
Diffuser material:	PC
Diffuser type:	OPAL, PRM
Dimensions A/B/C [mm]:	1143, 1423, 2263/52/69





Baris 52 LED P SM

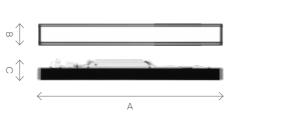
max.	IP44/IP20
92 lm/W	1244/1220


Light source:	LED module	M
Nominal power range [W]:	9 - 45	C
Luminous flux range [lm]:	850 - 4500	Di
Colour temperature [K]:	3000, 4000	Di
Mounting version:	recessed in modular ceilings	Di

Material of the body:	aluminium
Colour of the body:	grey, black, white
Diffuser material:	PC
Diffuser type:	OPAL, PRM
Dimensions A/B/C [mm]:	1193/69/60, 1793/69/60, 593/69/60

Features:

- Solid aluminium body
- Diffuser: OPAL (soft light), PRM (low glare)
- Complete mounting system allowing quick and easy installation in modular ceilings
- High uniformity of light SDCM ≤3
- Low weight





Visualization of the use of the Baris 52 LED lamp in a version for modular ceilings.



Baris 52 LED Bracket

max.		1
108 lm/W	IP44	I


Light source:	LED module
Nominal power range [W]:	13 - 26
Luminous flux range [lm]:	1300 - 2750
Colour temperature [K]:	3000, 4000
Mounting version:	surface - wall

Material of the body:	aluminium
Colour of the body:	grey, white, black
Diffuser material:	PC
Diffuser type:	OPAL, PRM
Dimensions A/B/C/D [mm]:	864/52/69/82

Features:

- Direct / indirect lighting
- IP44 versions
- Elegant, minimalist design
- Prestigious
- Solid body





Application of Baris 52 LED Bracket in Muzeum Kargula i Pawlaka (Poland)





Sizzano

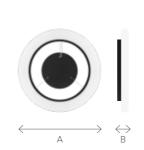
max. 105 lm/W IP40 |

Light source:	LED module
Nominal power range [W]:	21 - 37, 32 - 55
Luminous flux range [lm]:	2000 - 3800, 3100 - 5600
Colour temperature [K]:	3000, 4000
Mounting version:	suspended

Material of the body:	PC
Colour of the body:	black
Diffuser material:	PC
Diffuser type:	OPAL
Dimensions A/B [mm]:	Ø970/80, Ø630/50

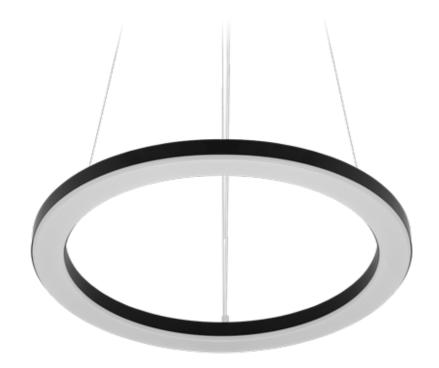
Features:

- Modern & catchy design
- Perfect light distribution on the diffuser
- Multi versions with adjustable power and flux settings
- Two different diameters
- Versions with DIMM-DALI control available





Application of Sizzano in modern aparrtment.



Solanto



steel

PS

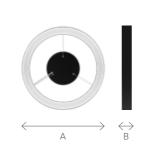
OPAL

white, black

Light source:	LED module	Material of the body:
Nominal power range [W]:	30 - 62	Colour of the body:
Luminous flux range [lm]:	2500 - 6100	Diffuser material:
Colour temperature [K]:	3000, 4000	Diffuser type:
Mounting version:	suspended, surface	Dimensions A/B [mm]:

Features:

- Classic circle-shaped design
- Thermoformed diffuser
- Multi versions with adjustable power and flux settings
- Perfect light distribution on the diffuser
- Versions with DIMM-DALI control available



Ø602/32, Ø900/32, Ø602/68, Ø900/68



Application of Solanto in beuty & SPA centre.



Elegante LED System

max. IP44/IP40 | 86 lm/W


Light source:	LED module
Nominal power range [W]:	8 - 30
Luminous flux range [lm]:	700 - 2400
Colour temperature [K]:	3000, 4000
Mounting version:	recessed

Material of the body:	aluminium
Colour of the body:	silver
Diffuser material:	PC
Diffuser type:	OPAL
Dimensions A/B/C [mm]:	562/90/65, 1123/90/65 575/52/66, 1136/52/66

Features:

- Frameless design
- X, T, L connectors
- Solid, aluminium body
- To be connected in lines without diffuser joints (max. 25 m long)

₩			
0\$	<u>т</u>	1.2	
	<i>(</i>		\longrightarrow



Application of Elegante LED System id Decora S.A. conference room.



Expo Adjust

max.	IP20	1
111 lm/W	IFZU	I

С

В


А

Light source:	COB LED module	Material of t
Nominal power range [W]:	19 - 37	Colour of the
Luminous flux range [lm]:	1700 - 3450	Diffuser mat
Colour temperature [K]:	3000, 4000	Diffuser type
Mounting version:	track, recessed, surface	Dimensions A

Material of the body:	aluminium, ABS
Colour of the body:	black, white
Diffuser material:	PC
Diffuser type:	transparent
Dimensions A/B/C [mm]:	225/213/95

Features:

- Selected versions have the function of manual adjustment of the beam angle (22-55°), on principles similar to the lens operation ("zoom")
- Compatibility with track systems
- DIMM-DALI control in option
- No emission of ultraviolet and infrared radiation and a high color rendering index (Ra >90)



NEW



Expo Adjust Shop




В

С

Light source:	COB LED module	Material of the body:	aluminium, ABS
Nominal power range [W]:	19 - 35	Colour of the body:	biały, czarny
Luminous flux range [lm]:	1000 - 3200	Diffuser material:	PC
Colour temperature [K]:	3000, 4000	Diffuser type:	transparent
Mounting version:	track, recessed, surface	Dimensions A/B/C [mm]:	225/213/95

Features:

- The absence of ultraviolet and infrared emissions
- Meat and charcuterie light colour shifted closer to the colour we know as ,red' (Ra 80). Meat products look more appetising and fresh.
- Bread the colour of light shifted closer to the colour we know as ,yellow' (3000K, Ra 90). Baked goods are more saturated with colour, which makes them look fresh.
- Jewellery a colour of light shifted closer to the colour we know as ,white' (4000K Ra 90). This colour can be dedicated to the display of other product categories.
 It is universal and draws attention to detail. It will help to better display the product.



Application of Expo Adjust Shop in jewelry store.



Tube LED Evo 2

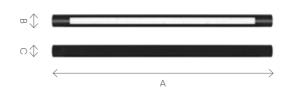
max. 121 lm/W IP65 IK08 |, ||

Light source:	LED module
Nominal power range [W]:	14 - 36
Luminous flux range [lm]:	1350 - 4200
Colour temperature [K]:	4000
Mounting version:	surface, suspended

Material of the body:	PC
Colour of the body:	silver, black
Diffuser material:	PC
Diffuser type:	transparent
Dimensions A/B/C [mm]:	785/45/42/, 1065/45/42/, 1346/45/42, 1626/45/42

Features:

- Universal application, modern design
- Very high ingress protection
- High impact resistance
- For office and warehouse
- Slim design elegant and matching any interior





Application of Tube led Evo 2 in apartament.





Piatto LED 610

max. 76 lm/W	IP20	
-----------------	------	--

Piatto LED 340

Light source:	LED module
Nominal power range [W]:	28 - 45
Luminous flux range [lm]:	2050 - 3200
Colour temperature [K]:	3000, 4000
Mounting version:	surface, suspended

Material of the body:	powder coated aluminium
Colour of the body:	white-gold, black-silver, black-gold
Diffuser material:	HIPS, PMMA
Diffuser type:	OPAL
Dimensions A/B [mm]:	ø610/150, ø610/150


Light source:	LED module
Nominal power range [W]:	9
Luminous flux range [lm]:	520, 560
Colour temperature [K]:	3000, 4000
Mounting version:	suspended

Features:

- Elegant
- Decorative style
- Minimalist design
- fashionable color schemes

Features:


- Elegant
- Decorative style
- Minimalist design
- fashionable color schemes



Office lighting —

max. IP20 | 60 lm/W

Material of the body:	powder coated aluminium
Colour of the body:	white-gold, black-silver, black-gold
Diffuser material:	PC
Diffuser type:	OPAL
Dimensions A/B [mm]:	ø340/280





Madera Altus LED Evo

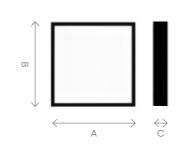
max. 101 lm/W IP20 IK07 |

Light source:	LED module
Nominal power range [W]:	50, 88
Luminous flux range [lm]:	4650 - 8700
Colour temperature [K]:	3000, 4000
Mounting version:	suspended

Material of the body:	aluminium, powder coated steel
Colour of the body:	white, grey, black
Diffuser material:	РММА
Diffuser type:	OPAL
Dimensions A/B/C [mm]:	900/900/120


Features

- Large-size (900x900 mm)
- High energy efficiency
- Solid steel body
- Soft light
- Available in three colours: black, grey and white





Application of Madera Altus LED Evo in passenger terminal.



Terrano


max. 113 lm/W	IP20	
------------------	------	--


Light source:	LED module
Nominal power range [W]:	9 - 56
Luminous flux range [lm]:	1050 - 6300
Colour temperature [K]:	3000, 4000
Mounting version:	surface - into modular ceiling profiles

Material of the body:	powder coated steel
Colour of the body:	black & white
Diffuser material:	РММА
Diffuser type:	lense
Dimensions A/B/C [mm]:	568/33/17

Features:

- Quick and tool-free installation
- Very low glare UGR of 12 19
- Light figure compositions possible
- Low weight





Application of Terrano in office.



Terrano S LED

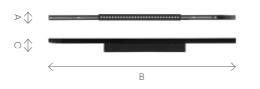
max. 134 lm/W IP20 |


Light source:	LED module
Nominal power range [W]:	9 - 56
Luminous flux range [lm]:	1050 - 6300
Colour temperature [K]:	3000, 4000
Mounting version:	to the track

Material of the body:	blacha stalowa malowana proszkowo
Colour of the body:	grey, black, white
Diffuser material:	РММА
Diffuser type:	lense
Dimensions A/B/C [mm]:	43/1117/59, 43/566/59

Features:

- Very low glare UGR of 12 19
- Quick installation
- Robust metal body
- Compatible with track-mounting system





Application of Terrano in gym.



Terra 2 LED

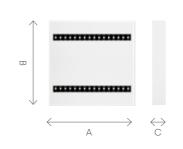
max. 116 lm/W IP20 ||


----- Available multi version with adjustable power and flux settings

Light source:	LED module	Material of the body:	powder coated steel
Nominal power range [W]:	20 - 72	Colour of the body:	black & white
Luminous flux range [lm]:	1900 - 8100	Diffuser material:	n/d
Colour temperature [K]:	3000, 4000	Diffuser type:	n/d
Mounting version:	recessed, surface, suspended	Dimensions A/B/C [mm]:	595/595/32, 595/595/36, 595/595/38


Features:

- Solid and economical
- High ingress protection
- Glare-reducing louvre luminaires
- High uniformity of light SDCM ≤3
- Multitude of versions available in different sizes, colours and power and mounting options





Application of Terra 2 LED in office.



Terra 2 LED Long

max. 116 lm/W IP20 ||


----- Available version with asymmetric beam angle


Light source:	LED module	Material of the body:
Nominal power range [W]:	20 - 72	Colour of the body:
Luminous flux range [lm]:	1900 - 8100	Diffuser material:
Colour temperature [K]:	3000, 4000	Diffuser type:
Mounting version:	surface, recessed, suspended	Dimensions A/B/C [mm

Material of the body:	powder coated steel
Colour of the body:	black & white
Diffuser material:	n/d
Diffuser type:	n/d
Dimensions A/B/C [mm]:	595, 1195/140 - 300/32-38


Features:

- Solid and economical
- High ingress protection
- Glare-reducing louvre luminaires
- High uniformity of light SDCM ≤3
- Multitude of versions available in different sizes, colours and power and mounting options





Application of Terra 2 LED in Lena Lighting S.A. offices.



Terra 2 LED Long Asymmetric

max.	IP20	11
116 lm/W		


Light source:	LED module
Nominal power range [W]:	20 - 72
Luminous flux range [lm]:	4200
Colour temperature [K]:	4000
Mounting version:	surface

Material of the body:	powder coated steel
Colour of the body:	black & white
Diffuser material:	n/d
Diffuser type:	n/d
Dimensions A/B/C [mm]:	1160/120/36

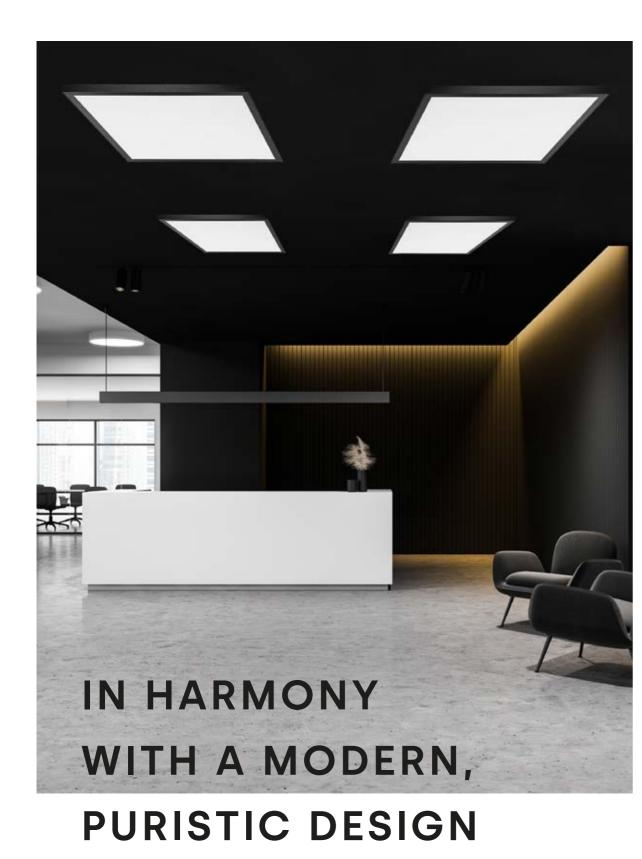
Features:

- Solid and economical
- High ingress protection
- Glare-reducing louvre luminaires
- High uniformity of light SDCM ≤3
- Multitude of versions available in different sizes, colours and power and mounting options





Application of Terra 2 LED in Lena Lighting S.A. offices.



The type of lighting and its area of application requires appropriate selection of parameters in the design process. When designing two seemingly different lamps with different lighting parameters and different functionalities, we had in mind their combined use in different rooms of the same building.

One family – various parameters and dedicated applications.

Quick mounting system & excellent parameters



SQ 600 LED is a modern line of ceiling luminaires designed from scratch, recommended particularly for office spaces, spacious corridors and public utility areas. A special lens system ensures uniform lighting and even illumination of the diffuser surface. The PRM diffuser allows for reducing the glare effect. The great advantage of SQ 600 LED is its easy mounting and service. Due to the low weight and the diffuser's click-in system, the mounting of the luminaire is quick, efficient and tool-free.

SQ 300 LED is a new line of square bulkhead luminaires, which can be used in smaller rooms and in corridors. The plastic body ensures low weight and high impact resistance (IK08). The diffuser made of PS polystyrene provides excellent lighting properties. A special lens system ensures uniform lighting and even illumination of the diffuser surface. The SQ 300 LED luminaire is available in versions with the RCR motion sensor and DIMM DALI control.

SQ 300/600 family







SQ 600 LED

max.		1000	
151 lm/W	IP44/IP20	IP20	I

SQ 300 LED Plus

------ Available budget version VD with sequential driver

Light source:	LED module
Nominal power range [W]:	18 - 73
Luminous flux range [lm]:	2650 - 10900
Colour temperature [K]:	3000, 4000
Mounting version:	surface, recessed

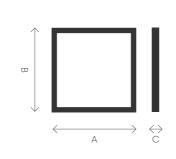
Colour of the body:	white, black mat
Diffuser material:	PS
Diffuser type:	OPAL, PRM
Dimensions A/B/C [mm]:	592/592/44

ABS

Material of the body:

Features:

- Low weight
- Fast, simple mounting
- Versatility (surface-mounted version with the possibility of recessed mounting in modular ceilings)
- Glare-reducing louvre luminaires



Light source:	LED module
Nominal power range [W]:	24, 25
Luminous flux range [lm]:	2100 - 2800
Colour temperature [K]:	3000, 4000
Mounting version:	surface

Features:

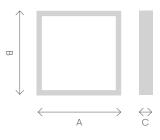
- Low weight
- Fast, simple mounting
- High impact resistance
- Very high ingress protection

Office lighting -



max. IP54 IK08 | 96 lm/W

Material of the body:	ABS
Colour of the body:	white, black
Diffuser material:	PC
Diffuser type:	OPAL
Dimensions A/B/C [mm]:	300/300/58







Arto 2 LED

max.	IP20	1
110 lm/W	IP20	I

Indo PLX LED Evo

----- Available standard version and version with perforated diffuser

Light source:	LED module
Nominal power range [W]:	21 - 53
Luminous flux range [lm]:	2070 - 5270
Colour temperature [K]:	3000, 4000
Mounting version:	surface, recessed

Colour of the body:	white
Diffuser material:	PS
Diffuser type:	OPAL
Dimensions A/B/C [mm]:	592/592/45

powder coated steel

Material of the body:

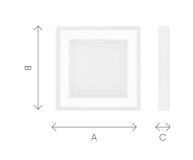
Light source:	LED module
Nominal power range [W]:	34
Luminous flux range [lm]:	3450, 3700
Colour temperature [K]:	3000, 4000
Mounting version:	recessed

Features:

- Unconventional design
- Solid steel powder-coated body •
- Comfortable indirect light .
- Creates a relaxing atmosphere
- No glare effect

Features:

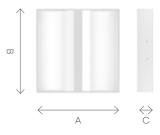
- Unique design
- Interesting lighting effect
- Solid steel body
- Universal shape of case for modular ceilings and surface montage



Office lighting -

max. 100 lm/W IP20 IK07 |

Material of the body:	powder coated steel
Colour of the body:	white
Diffuser material:	РММА
Diffuser type:	OPAL
Dimensions A/B/C [mm]:	595/595/106





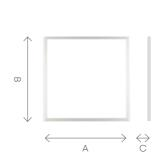
Plano LED Evo

----- Available standard version and version with perforated diffuser

Light source:	LED module	Material of the body:	aluminium
Nominal power range [W]:	30 - 54	Colour of the body:	white
Luminous flux range [lm]:	3000 - 5700	Diffuser material:	PS
Colour temperature [K]:	3000, 4000	Diffuser type:	OPAL, PRM, PMMA
Mounting version:	recessed, surface	Dimensions A/B/C [mm]:	595/595/9, 620/620/9, 1195/295/9

Features:

- Elegant, simple design
- Low slim profile
- Low weight
- Rectangular and square versions
- UGR<19 versions



IP40/IP20 IK07 |

max. 110 lm/W

Madera	3 LED
--------	-------

Light source:	LED module
Nominal power range [W]:	15 - 41
Luminous flux range [lm]:	1800 - 5200
Colour temperature [K]:	3000, 4000
Mounting version:	surface

Features:

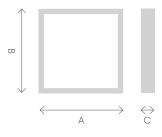
- Minimalist design
- Comfortable soft light and low glare
- Available in several colours
- Multitude of versions available in different sizes & colours
- High uniformity of light SDCM ≤3

Office lighting -



max. IP44 IK07 | 123 lm/W

Material of the body:	powder coated steel
Colour of the body:	grey, white, black
Diffuser material:	PS
Diffuser type:	PRM, OPAL
Dimensions A/B/C [mm]:	1170, 310, 480, 620/350, 310, 620, 480, 350/68







Compact LED Evo

----- Dostępna wersja "Solid" ze stalową obudową

Light source:	LED module
Nominal power range [W]:	24 - 60
Luminous flux range [lm]:	2750 - 8100
Colour temperature [K]:	3000, 4000
Mounting version:	recessed

Features:

- Compact, classic design
- Lightweight and robust ABS body •
- Diffuser: OPAL (soft light), PRM (low glare) •
- Large family of products •
- Low weight
- High luminous efficiency

max. 142 lm/W IP65/IP20 IK07 |,||

Compact LED Evo IP65

Material of the body:	ABS	Light so
Colour of the body:	white	Nomino
Diffuser material:	PC	Lumino
Diffuser type:	OPAL, PRM	Colour
Dimensions A/B/C [mm]:	620/620/66-69	Mounti

Light source:	LED module
Nominal power range [W]:	24 - 60
Luminous flux range [lm]:	2750 - 8100
Colour temperature [K]:	3000, 4000
Mounting version:	surface

Features:

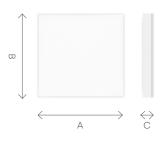
- Compact, classic design
- Lightweight and robust ABS body
- Diffuser: OPAL (soft light), PRM (low glare) •
- Large family of products
- High uniformity of light SDCM ≤ 3
- Low weight

ω $\mathop{\leftrightarrow}\limits_{C}$ \leftarrow А

Office lighting -

max. 142 lm/W IP65 IK07 |,||

Material of the body:	ABS
Colour of the body:	white
Diffuser material:	PC
Diffuser type:	OPAL, PRM
Dimensions A/B/C [mm]:	620/620/66





Compact LED Evo 1200 IP65

max.	IP65	IK07	1
117 lm/W	IF05	IKU7	I

Compact LED Evo 1200

Light source:	LED module
Nominal power range [W]:	25 - 58
Luminous flux range [lm]:	2900 - 7000
Colour temperature [K]:	3000, 4000
Mounting version:	surface, recessed

Features:

- Low weight
- Classic design
- High impact resistance

Material of the body:	ABS
Colour of the body:	white
Diffuser material:	PC
Diffuser type:	OPAL
Dimensions A/B/C [mm]:	1195/250/69

Light source:	LED module
Nominal power range [W]:	25 - 58
Luminous flux range [lm]:	2900 - 7000
Colour temperature [K]:	3000, 4000
Mounting version:	surface, recessed in modular ceiling

Features:

- Compact, classic design
- Lightweight and robust ABS body
- Diffuser: OPAL (soft light), PRM (low glare)
- Large family of products
- High uniformity of light SDCM ≤ 3
- Low weight

Office lighting



max. 131 lm/W IP65/IP20 IK07 |, ||

Material of the body:	ABS
Colour of the body:	white
Diffuser material:	PS, PC
Diffuser type:	OPAL, nPRM
Dimensions A/B/C [mm]:	1195/250/66-69







Light source:	LED module
Nominal power range [W]:	35 - 70
Luminous flux range [lm]:	4300 - 10050
Colour temperature [K]:	3000, 4000
Mounting version:	suspended, surface

Features:

- Asymmetrical light distribution
- Robust metal body
- Uniform illumination of objects without light reflections
- Dedicated mostly for schools, universities, museums and art galleries.

Material of the body:	powder coated steel
Colour of the body:	white
Diffuser material:	n/d
Diffuser type:	n/d
Dimensions A/B/C [mm]:	1435/85/60

max. 130 lm/W IP20 |



Labo LED

Light source:	LED module
Nominal power range [W]:	32, 48
Luminous flux range [lm]:	2850 - 4400
Colour temperature [K]:	4000
Mounting version:	suspended, surface

Features:

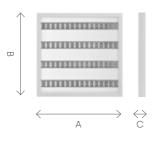
- Meets high requirements
- Solid steel powder-coated body
- Very high ingress protection
- Optics: HE (limited glare) or OPAL (soft light) reflector
- Option: Ra>90
- Shatterproof diffuser
- Glare-reducing louvre luminaire

Office lighting -



^{max.} IP65 IK07 **|,||**

Material of the body:	powder coated steel
Colour of the body:	white
Diffuser material:	PC
Diffuser type:	OPAL, transparent
Dimensions A/B/C [mm]:	595/595/50, 595/595/70





BECAUSE LESS IS MORE MEET SQUARE AND ROUND

RQ 100/160/200 and SQ 160/100 are energy-saving downlight luminaires with excellent lighting parameters. Modern design, small dimensions and low weight allow them to be used and create comfortable atmosphere in any office space, in representative and spacious corridors, as well as in small rooms

One family - two versions of mounting: surface and recessed.

The classic shape and compact size



The classic shape and compact size allow it to be used in various types of rooms, with different purpose and level of representativeness. Downlight luminaires are available in three variants: with a matt, prismatic and opal diffuser. It allows for choosing the appropriate light distribution angle, and thus for obtaining the appropriate amount of light on a given surface.

Modern design, small dimensions and low weight allow them to be used and create comfortable atmosphere in any office space, in representative and spacious corridors, as well as in small rooms.



RQ 100/160/200 and SQ 160/100 are a new line energy-saving downlight luminaires, introducing modern solutions that ensure excellent lighting parameters. Their Polish origin is a guarantee of quality.

SQ, RQ 100/160/200 family



RQ 200 LED


max. 138 lm/W IP65/IP20 IK07 |


Light source:	LED module
Nominal power range [W]:	17, 19, 22, 24
Luminous flux range [lm]:	1800 - 3300
Colour temperature [K]:	3000, 4000
Mounting version:	surface, recessed

Material of the body:	ABS
Colour of the body:	white
Diffuser material:	PC
Diffuser type:	MAT, PRM
Dimensions A/B [mm]:	ø221/51, ø227/86

Features:

- Low weight
- Homogeneous body (without additional surface-mounted boxes)
- Polish product
- 2 types of diffuser with different optics





Application of RQ 200 LED in hall office.





SQ 160 LED Plus

max.	IP33	11/00	1 11
117 lm/W	1232	IK08	1, 11

SQ 160 LED Plus

Light source:	LED module
Nominal power range [W]:	17
Luminous flux range [lm]:	1700 - 2200
Colour temperature [K]:	3000, 4000
Mounting version:	surface


Colour of the body:	white, black mat
Diffuser material:	PC
Diffuser type:	MAT, PRM, OPAL
Dimensions A/B/C [mm]:	162/162/86

ABS

Material of the body:

Features:

- Low weight
- 3 types of diffuser with different optics
- Polish product
- Homogeneous body (without additional surface-mounted boxes)



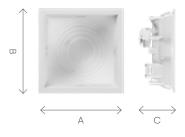
Light source:	LED module
Nominal power range [W]:	17, 21
Luminous flux range [lm]:	1700 - 2900
Colour temperature [K]:	3000, 4000
Mounting version:	recessed

Features:

- Low weight
- Clip for ergonomic assembly
- Polish product
- Increased ingress protection
- 3 types of diffuser with different optics

max. 132 lm/W IP44/IP20 IK08 **|,||**

Material of the body:	ABS
Colour of the body:	white
Diffuser material:	PC
Diffuser type:	MAT, PRM, OPAL
Dimensions A/B/C [mm]:	158/158/78







RQ 160 LED Plus

max.	1077	11/00	
117 lm/W	IP33	IK08	

RQ 160 LED Plus

Light source:	LED module
Nominal power range [W]:	17
Luminous flux range [lm]:	1700 - 2200
Colour temperature [K]:	3000, 4000
Mounting version:	surface

Material of the body:	ABS
Colour of the body:	white
Diffuser material:	PC
Diffuser type:	MAT, PRM, OPAL
Dimensions A/B [mm]:	ø166/86

Light source:	LED module
Nominal power range [W]:	17, 21
Luminous flux range [lm]:	1700 - 2900
Colour temperature [K]:	3000, 4000
Mounting version:	recessed

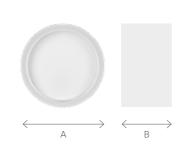
Features:

- Low weight
- Clip for ergonomic assembly
- Polish product
- 3 types of diffuser with different optics

Polish product3 types of diffuser with different optics

surface-mounted boxes)

• Homogeneous body (without additional





Features:

• Low weight

max. IP44/20 IK10 |

Material of the body:	ABS
Colour of the body:	white
Diffuser material:	PC
Diffuser type:	MAT, PRM, OPAL
Dimensions A/B [mm]:	ø162/70







SQ 100 LED Plus

max.	IP33	IK08	
102 lm/W	1622	INUO	

SQ 100 LED Plus

Light source:	LED module
Nominal power range [W]:	6
Luminous flux range [lm]:	590, 630
Colour temperature [K]:	3000, 4000
Mounting version:	surface

Colour of the body:	white
Diffuser material:	PC
Diffuser type:	MAT
Dimensions A/B/C [mm]:	108/108/85


ABS

Material of the body:

Light source:	LED module
Nominal power range [W]:	6
Luminous flux range [lm]:	590, 630
Colour temperature [K]:	3000, 4000
Mounting version:	recessed

Features:

- Low weight
- Homogeneous body (without additional surface-mounted boxes)
- Polish product
- Compact, classic design

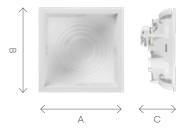


Features:	

- Low weight
- Clip for ergonomic assembly
- Polish product
- Increased ingress protection
- Compact, classic design

max. 102 lm/W IP44/IP20 IK08 ||

Material of the body:	ABS
Colour of the body:	white
Diffuser material:	PC
Diffuser type:	MAT
Dimensions A/B/C [mm]:	102/102/75





RQ 100 LED Plus

max.	
102 lm/W	IP44/IP20


IK08 ||


Light source:	LED module
Nominal power range [W]:	6
Luminous flux range [lm]:	590, 630
Colour temperature [K]:	3000, 4000
Mounting version:	recessed

Material of the body:	ABS
Colour of the body:	white
Diffuser material:	PC
Diffuser type:	MAT
Dimensions A/B [mm]:	ø102/75

Features:

- Low weight
- Clip for ergonomic assembly
- Polish product
- 3 types of diffuser with different optics
- Compact, classic design





Application of RQ 160 LED in corridor.





Swing LED Evo

max.		
127 lm/W	IP40/IP20	

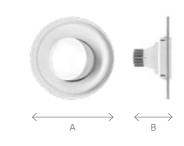
DL 220 LED Evo

Light source:	LED module
Nominal power range [W]:	8 - 29
Luminous flux range [lm]:	850 - 3000
Colour temperature [K]:	3000, 4000
Mounting version:	recessed

Features:	

- Unconventional design
- Modern, elegant design
- Frameless design
- Wide range of light distibution: 65°, 25°, 59°/92°
- Light vertical adjustment up to 30°
- Light horizontal adjustment up to 355°

Material of the body:	ABS
Colour of the body:	white
Diffuser material:	PC
Diffuser type:	PRM
Dimensions A/B [mm]:	ø178/163




Light source:	LED module
Nominal power range [W]:	10 - 28
Luminous flux range [lm]:	1350 - 3450
Colour temperature [K]:	3000, 4000
Mounting version:	recessed

Features:

- High luminous efficiency
- Very high ingress protection
- Prismatic or matt-prismatic diffuser
- Easy assembly
- High impact resistance
- Low weight

max. 130 lm/W IP65/IP40 IK08 **|,||**

Material of the body:	ABS
Colour of the body:	white
Diffuser material:	PC
Diffuser type:	PRM MAT, PRM
Dimensions A/B [mm]:	Ø220/68







DLN 220 LED Evo

max.		11/00	
122 lm/W	IP65	IK08	1


powder coated steel + ABS

Nectra LED Plus

Light source:	LED module
Nominal power range [W]:	10 - 28
Luminous flux range [lm]:	1450 - 3450
Colour temperature [K]:	3000, 4000
Mounting version:	surface

Colour of the body:	grey, black
Diffuser material:	PC
Diffuser type:	PRM MAT, PRM
Dimensions A/B [mm]:	ø220/140

Material of the body:



Light source:	LED module
Nominal power range [W]:	5 - 25
Luminous flux range [lm]:	500 - 3450
Colour temperature [K]:	3000, 4000
Mounting version:	recessed

Features:

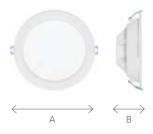
- Increased ingress protection
- Easy assembly
- Low weight
- Branded components with external power supply
- Large modification possibilities to adapt to the needs

Features:

- Robust metal body
- High impact resistance
- Very high ingress protection
- Polish product

max. 126 lm/W IP44 IK08 **|,||**

Material of the body:	PC, aluminium	
Colour of the body:	white, black	
Diffuser material:	РММА	
Diffuser type:	OPAL	
Dimensions A/B [mm]:	ø121/67, ø170/69, ø222/70	



New definition of standard bulkhead

Dione LED it is a product that meets the highest standards possible – impeccable aesthetics, excellent lighting parameters, subtle profile, solid and durable materials, very high tightness. Plus a number of innovative functional solutions enabling much faster mounting. These are the aspects that give Dione LED a competitive advantage.

This lamp also comes in a version with asymmetrical distribution. Dione Plus LED Asymmetric will prove great in places where it is important to partly illuminate the surface, e.g. passageways, stairs, setbacks, other environmental details, whose visibility is important for the purpose of safety or design.

Asymmetrical distribution allows to illuminate a given area. In addition, it offers unlimited possibilities to create room ambience, while maintaining perfect lighting parameters.

IP**65**





Dione LED family

- 01 **Dione LED Plus** High luminous efficiency & highest quality
- 02 **Dione LED Plus Multi** Adjustable power and luminous flux settings
- 03 **Dione LED Plus Asymmetric** Possibilities to create room ambience

Quick mounting thanks to the functional construction and diffuser suspension system

Dione LED family



Faster mounting of Dione compared to a traditional bulkhead

The Dione line of luminaires incorporates the combination of high-quality components and guarantees compliance with all electrical and lighting standards. It is characterised by a high luminous flux, which enables installing a relatively smaller number of luminaires in a room, ensuring the required proper level of lighting.

And the installation and service process itself is fast and efficient thanks to numerous improvements. This is made possible, among other things, by features such as the diffuser suspension system, the quick-connect coupling and the "click in" system for clicking on the diffuser.

This allows the investor to save money during the investment – when purchasing the luminaires and during their use. Dione LED is a new generation luminaire.



Integrated LED panel

The solution ensures safety of the lighting module, eliminating the exposure of LEDs to their accidental damage.



High quality driver

Regardless of the product line, the drivers used are characterised by the highest quality and technical parameters.



Quick connector

Facilitates the assembly process, no additional tools are needed. Durable hinge allows to hang the diffuser with the LED module.



Easy access to the connector

It helps connect the luminaire with basic tools. Smart locations of cable lead-ins.





Dione LED Plus

----- Dostępne wersja standard i z zabezpieczeniem antywandalnym

Light source:	LED module	Material of the body:
Nominal power range [W]:	13 - 30	Colour of the body:
Luminous flux range [lm]:	1350 - 3700	Diffuser material:
Colour temperature [K]:	3000, 4000	Diffuser type:
Mounting version:	surface	Dimensions A/B [mm]:

Features:

- Highest impact resistance
- Very high ingress protection
- High luminous efficiency
- Branded components

max. 106 lm/W IP65 IK10 |,||

ABS

white

PC

OPAL

ø340/115

Dione LED Plus Multi


Light source:	LED module
Nominal power range [W]:	15 - 26
Luminous flux range [lm]:	1650 - 2650
Colour temperature [K]:	3000, 4000
Mounting version:	surface

Features:

- Highest impact resistance
- Very high ingress protection
- High luminous efficiency
- Branded components
- Power and luminous flux can be adjusted
- Save stock space
- $\xrightarrow{A} \xrightarrow{B}$

max. 107 lm/W IP65 IK10 |

Material of the body:	ABS
Colour of the body:	white
Diffuser material:	PC
Diffuser type:	OPAL
Dimensions A/B [mm]:	ø340/115





Dione LED Plus Asymmetric


max. 105 lm/W IP65 IK10 |


----- Available multi version with adjustable power and flux settings

Light source:	LED module	Material of the body:	ABS
Nominal power range [W]:	21, 32	Colour of the body:	white
Luminous flux range [lm]:	2150 - 3200	Diffuser material:	PC
Colour temperature [K]:	3000, 4000	Diffuser type:	OPAL
Mounting version:	surface,	Dimensions A/B [mm]:	ø340/115


Features:

- Highest impact resistance
- Very high ingress protection
- High luminous efficiency
- Branded components
- Asymmetrical distribution





Application of Dione LED family in office corridor.



Capella LED is an ideal choice even for the most demanding and representative investments. Design engineers from the Lena Lighting Development Department have created a lamp which can perform the most sophisticated functions. The design allows you to integrate it with the drivers of various suppliers and adjust them to future technological solutions.

Discover dozens of possibilities with smart lamps IoT ready.

You decide what you need

Thanks to the possibility of controlling it, equipping its luminaires with devices which are components of other systems as well as a very wide range of design, this luminaire provides unlimited options for designers and architects. Capella LED is an ideal choice even for the most demanding and representative investments.

Designers of the Capella LED lamp predicted solutions which are currently not available on the market and which are at the stage of designing. The design allows you to integrate it with the drivers of various suppliers and adjust them to future technological solutions.

The multitude of versions and functionalities of this lamp implies a variety of applications-from passageways, lobbies, public spaces, through restaurants, reception areas, hotels, gyms, offices, sales points, apartments, to residences.

Capella LED family







Capella LED Plus

max.	
103 lm/W	

Material of the body:

IP65/IP54/IP20 IK07/IK06 ||

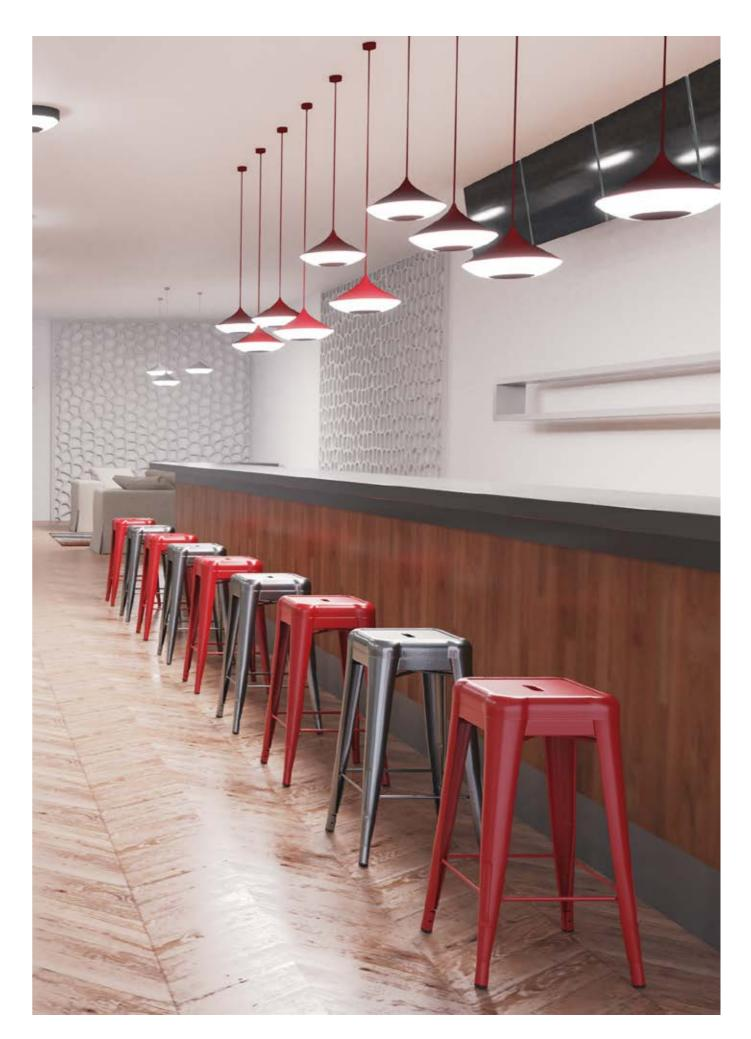
Light source:	LED module
Nominal power range [W]:	11 - 26
Luminous flux range [lm]:	950 - 2450
Colour temperature [K]:	3000, 4000
Mounting version:	suspended

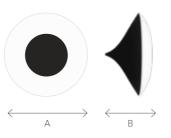
Colour of the body:	white, red, black mat
Diffuser material:	PC
Diffuser type:	OPAL
Dimensions A/B [mm]:	ø320/177

ABS

Features:

- High impact resistance
- Very high ingress protection
- High aesthetic value
- Branded components
- IoT ready





Application of Capella LED in restaurant.



Capella LED Plus

------ Available budget version Capella LED

Light source:	LED module
Nominal power range [W]:	11 - 26
Luminous flux range [lm]:	950 - 2450
Colour temperature [K]:	3000, 4000
Mounting version:	surface

Colour of the body:	white
Diffuser material:	PC
Diffuser type:	OPAL
Dimensions A/B [mm]:	ø320/105, ø340/105

ABS

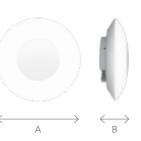
Material of the body:

max. 105 lm/W IP65/IP54 IK07/IK06 ||

Features:

- Impact resistance up to IK07
- Very high ingress protection
- High aesthetic value
- Branded components





Application of Capella LED in restaurant.





Capella LED Plus IoT

max. 94 lm/W IP54	IK07/IK06	
----------------------	-----------	--

Camea LED Evo 2

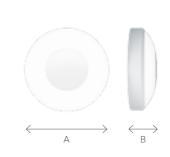
------ Available version Camea LED LC

Light source:	LED module
Nominal power range [W]:	11 - 26
Luminous flux range [lm]:	950 - 2450
Colour temperature [K]:	3000, 4000
Mounting version:	surface

Colour of the body: white Diffuser material: PC Diffuser type: OPAL Dimensions A/B [mm]: ø320/105, ø340/105

ABS

Material of the body:



Light source:	LED module
Nominal power range [W]:	18
Luminous flux range [lm]:	1700
Colour temperature [K]:	4000
Mounting version:	surface

Features:

- Classic of the genre
- High ingress protection
- Easy assembly
- Ring in several colors
- Good value for money
- High impact resistance


Features:

- Impact resistance up to IK07
- Very high ingress protection
- High aesthetic value
- Adapted for integration with additional IoT controllers



max. 90 lm/W IP44 IK10 ||

Material of the body:	PP
Colour of the body:	white, ring: silver, satin, gold colour
Diffuser material:	PC
Diffuser type:	OPAL
Dimensions A/B [mm]:	ø300/90







Phobos LED

max.	IP20	IK08	1
122 lm/W	IFZU	INUO	1

Deimos LED Plus

----- Available budget version VD with sequential driver

Light source:	LED module
Nominal power range [W]:	28 - 60
Luminous flux range [lm]:	3250 - 7400
Colour temperature [K]:	3000, 4000
Mounting version:	surface

Features:

- Eye-catching
- High luminous efficiency
- Easy assembly
- Large diameter of the diffuser
- Uniform light distribution

Material of the body:	powder coated steel
Colour of the body:	white
Diffuser material:	PMMA, PS
Diffuser type:	OPAL,
Dimensions A/B [mm]:	ø500/110




Light source:	LED module
Nominal power range [W]:	12 - 26
Luminous flux range [lm]:	1400 - 3100
Colour temperature [K]:	3000, 4000
Mounting version:	surface

Features:

- High luminous efficiency
- Uniform light distribution
- Large diameter of the diffuser
- Branded components

max. IP40 IK02 | 115 lm/W

Material of the body:	HIPS
Colour of the body:	white, black
Diffuser material:	РММА
Diffuser type:	OPAL
Dimensions A/B [mm]:	ø400/100







Gamma LED

max.	IP54	IK10	ш
89 lm/W	1234	INTO	


Portal LED Basic

Light source:	LED module
Nominal power range [W]:	12, 14
Luminous flux range [lm]:	950, 1600
Colour temperature [K]:	4000
Mounting version:	surface

Features:

- Low weight
- Fast, simple mounting
- Highest impact resistance
- Very high ingress protection

Material of the body:	PP
Colour of the body:	white
Diffuser material:	PC
Diffuser type:	OPAL
Dimensions A/B [mm]:	ø280/72



Light source:	LED module
Nominal power range [W]:	6
Luminous flux range [lm]:	440
Colour temperature [K]:	4000
Mounting version:	surface


Features

- Minimalism
- Durable construction
- Options: dusk sensor, motion detector
- Easy assembly
- High ingress protection
- High impact resistance



max. IP54 IK08 | 73 lm/W

Material of the body:	РР
Colour of the body:	white
Diffuser material:	PC
Diffuser type:	OPAL
Dimensions A/B/C [mm]:	280/185/55







Square LED Basic

max.	IP54	IK08	
89 lm/W	1204	INUO	11

Oval LED Basic

Light source:	LED module
Nominal power range [W]:	13
Luminous flux range [lm]:	1490
Colour temperature [K]:	4000
Mounting version:	surface

Colour of the body:	white
Diffuser material:	PC
Diffuser type:	OPAL
Dimensions A/B/C [mm]:	260/260/60

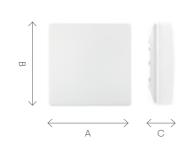
PC

Material of the body:

Light source:	LED module
Nominal power range [W]:	3,4
Luminous flux range [lm]:	370
Colour temperature [K]:	4000
Mounting version:	surface

Features::

- Minimalism
- Durable construction
- Options: dusk sensor, motion detector
- Easy assembly
- High ingress protection
- High impact resistance



Features	:

- Very durable construction
- Modern lenticular diffuser
- Easy assembly
- Duct luminaire
- High ingress protection
- Increased impact resistance

max. 82 lm/W IP44 IK10 ||

Material of the body:	PC, PP
Colour of the body:	white
Diffuser material:	PC
Diffuser type:	OPAL
Dimensions A/B/C [mm]:	85/160/45

Intelligent light management system





Properly adjusted light improves the comfort of life, efficiency and employees' safety, as well as the cognitive abilities of students. From work and education, through relaxation and fun.

System's scalability allows Clue In to be applied regardless of the size of the facility. It will prove perfect in one room, as well as in the entire building complex.

No need forroverhauls, cutting into walls or cabling. Easy access via application installed in your smartphone enables to see the world in a better light.

Clue In can be used in both open space office areas and in individual offices. It will prove perfect in conference rooms, passageways, reception areas, lobbies and social rooms.



See how it works: lenalighting.com/cluein-en

Adapts light to current user's needs, while optimising the use of energy.

This is Clue In system



Human Centric Lighting

DALI / DALI 2

DALI (Digital Addressable Lighting Interface) is a fully digital communication protocol enabling communication between the installation's end components (luminaires) and the control system, regardless of the applied technological solutions. It allows to build complete lighting systems based on components from any manufacturer.

Internet of things - IoT

Uniquely identifiable items can directly or indirectly collect, process or exchange data via an electrical installation or intelligent KNX, or a computer network, or a dedicated DALI network. The system enables remote control via mobile devices and is compatible with existing BMS systems, such as KNX. It is also possible to control larger facilities/installations using an enhanced interface via the PC Platform. Thanks to this solution, it is possible to control the peripherals of building automation.

Corridor function

The basis for the operation of a dual-beam luminaire (equipped with the so-called corridor function) is the use of a two-circuit track or a dimmable driver in combination with a motion sensor. In both cases the luminaire works, for example, in a 10/100 system. When the luminaire is at rest, it constantly emits 10% of the nominal flux value, and when it detects movement, it smoothly switches into 100% mode. The corridor solution is especially useful in places, where constant minimal illumination of the monitored surface is required.

DIMM 1-10V control

Most LED luminaires can be equipped with a dimmable DIMM 1-10 V power supply. The wide possibilities offered by modern LED modules can be exploited to their full capacity, if the luminaires are connected to the 1-10V CONTROL analogue lighting control system. This solution allows you to control each individual luminaire or a group of luminaires and maximise savings without any adverse effects on LED modules' durability.

PIR - Passive infrared sensor

Directional, passive infrared sensor allowing precise control of lighting. Works in a specific area minimising the number of false alarms (excitations). The sensor allows to adjust illuminance (day-night identification), length of working time (switch off delay) and effective range of operation (distance from sensor and detection area). In addition, it allows you to indicate the monitored direction of detection. It allows to adjust the luminaire's operation mode to save up to 90% of the energy consumed.

— Tunable white

Tunable White (Human Centric Lighting) is a technology that allows the user to control the colour (colour temperature) and luminous flux of a single or group of luminaires, reflecting the natural light whose colour and intensity changes over the day. The Human Centric Lighting system, which uses Tunable White luminaires, also allows luminaires to adapt to current needs and activities, regardless of the time of day. There are two types of LEDs in the luminaire and the DALI bus, prompted via the touch panel or application, controls the colour and luminous flux. Manual control is possible or scenes can be pre-set.

— Radio motion sensor

Active microwave sensor invisible from the outside, allowing more efficient use of lighting – it reduces energy consumption and the corresponding costs of energy. It provides intelligent lighting control and allows you to maintain high luminaire tightness (installation inside the luminaire). Using the sensor does not affect the lifespan of the LED panels. The sensor allows to adjust illuminance (day-night identification), length of working time (switch off delay) and effective range of operation (detection field radius). It allows to adjust the luminaire's operation mode to save up to 90% of the energy consumed. RCR sensors are also available in the Bluetooth version and are used in corridor systems, offering smooth brightening after motion detection and the daylight harvest function. It is possible to purchase the sensor in a standalone version or as a component.

Lighting control system

It allows you to reduce energy consumption by using daylight and automatic switching the light off in the absence of people. The system includes three highly advanced miniature sensors linked to a controller using a set of predefined modes. The lighting control system uses the DALI protocol, developed with the purpose of simplicity of use and providing energy efficiency up to 75%. The light sensor works in the band of visible light (perceived by the human eye), automatically adjusting the level of artificial lighting to the intensity of daylight without causing any visual discomfort for the people remaining inside the room. The motion sensor precisely detects the movement of people. It works in conjunction with the delay function to ensure optimal lighting performance in offices.

Bactericidal and virucidal lamps



03 / 03





UV-C Sterilon Flow Premium


------ Standard and budget Mono version available

Light source:	UV-C ultraviolet tube
Type of disinfection:	safe air disinfection
Maximum airflow [m3/h]:	200 for 144W, 160 for 72W
Maximum area of disinfection:	40 m² (120m³) for 144W 25 m² (75m³) for 72W
Total power consumption [W]	155 for 144W, 85 for 72W

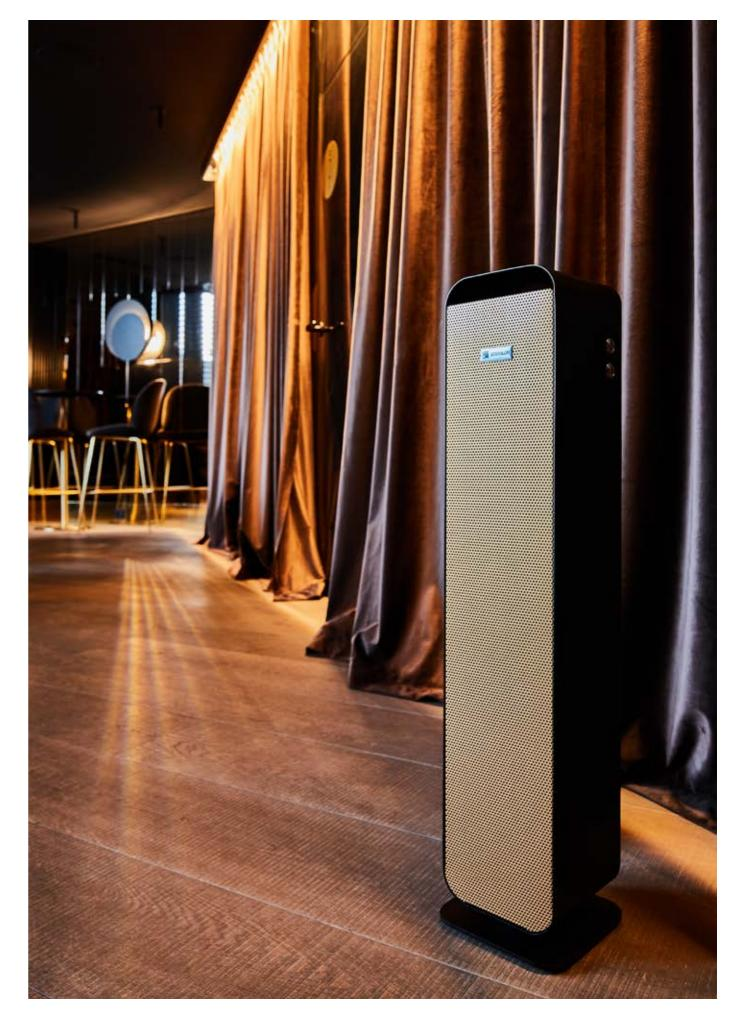
Power cord [m]:	3
Filters:	dust filter
Colour of the body:	white/silver, black/gold
Light source lifespan [H]:	9000
Dimensions A/B/C [mm]:	724/160/220 for 144W 724/160/160 for 72W

Features:

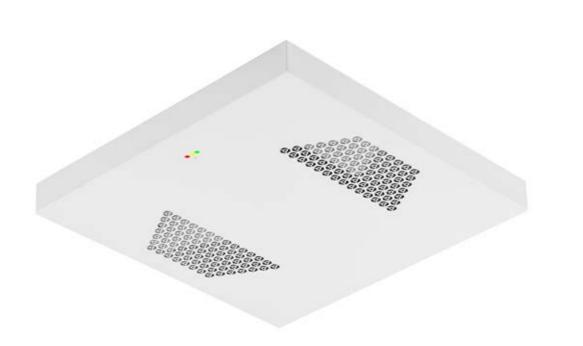
- Airflow control
- Great design
- High efficiency
- Multiple mounting options and accessories



IP20



Application of UV-C Sterilon Flow Premium.



Power cord [m]:

UV-C Sterilon Square PP

IP20 |

Light source:	UV-C ultraviolet tube
Type of disinfection:	safe air disinfection
Maximum airflow [m3/h]:	120
Maximum area of disinfection:	30 m² (90 m³)
Total power consumption [W]	72

 Filters:
 dust filter

 Colour of the body:
 white

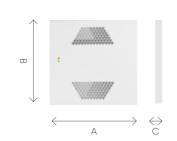
 Light source lifespan [H]:
 9000

 Dimensions A/B/C [mm]:
 595/595/70

n/a

Features:

- Safe & quiet
- Easy mounting
- Surface, suspended and recessed mounting
- The luminaire is equipped with time counter
- used for indicating the consumption of UV-C tubes





Application of UV-C Sterilon Square PP in school classrom.





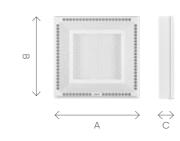
----- More advanced Hepa 2 version available

Light source:	UV-C ultraviolet tube
Type of disinfection:	safe air disinfection
Maximum airflow [m3/h]:	200m ³
Maximum area of disinfection:	70m ²
Total power consumption [W]	178

Features:

- Highly efficient air disinfection
- Compact dimensions and easy installation
- Recessed mounting
- HEPA H13 filter and charcoal filter or F7 filter and charcoal filter
- Device equipped with an LED operating time counter for indicating consumption of the UV-C fluorescent lamps

Power cord [m]:	n/a
Filters:	dust filter, HEPA
Colour of the body:	white
Light source lifespan [H]:	9000
Dimensions A/B/C [mm]:	595/595/158



IP20

- I

UV-C Sterilon Max

Light source:	UV-C ultraviolet tube
Type of disinfection:	safe air disinfection
Maximum airflow [m3/h]:	1500m³
Max. noise level [db]	~37
Total power consumption [W]	288 W

Features:

- Very high airflow
- Single dose of 90 J/m² to 100 J/m²
- For large spaces
- Safe for people and animals
- The possibility of printing graphics to the body



IP20 |

Power cord [m]:	4
Filters:	dust filter, HEPA H13, carbon
Colour of the body:	white-graphite, black
Light source lifespan [H]:	9000
Dimensions A/B/C [mm]:	1915/650/650





It really matters

We manufacture according to the highest environmental standards



In recent years, we have continued and deepened our growing commitment to promoting an eco-friendly attitude towards business. Being aware of the importance of environmental protection behaviours and future generations inspires us to put maximum effort into offering the highest quality, energyefficient products; and to make sure that the entire process and technology of their production do not have a negative impact on the ecosystem.

Our efforts and their effectiveness have been confirmed by the ISO 14001 certificate. This means that Lena Lighting has successfully implemented an environmental management system. The overall goal of this system is to create conditions for the functioning of the enterprise in order to minimise the negative impact on the natural environment. We have already succeeded, but we are going to continue our journey and invest in technology and knowledge aimed at care for the natural environment.





- Since 1989

We create the light together

Środa Wielkopolska, Poland







Incligation Incligation

Lena Lighting S.A. ul. Kórnicka 52, 63-000 Środa Wielkopolska, POLAND tel. +48 (61) 28 60 300, e-mail: hello@lenalighting.pl

www.lenalighting.com